METHODOLOGICAL ASPECTS OF AGRICULTURAL ENTERPRISES' INCOME CALCULATION

Ildikó Dékán Tamásné Dr. Orbán

Institute of Accounting and Finance, Faculty of Applied Economics and Rural Development, University of Debrecen, Debrecen, Hungary orbani@agr.unideb.hu

Abstract: In the process of the European Union enlargement, experts felt an increasing need for the harmonization of existing systems and the adoption of practices used in the EU countries. Hungary intended to meet the requirements stated by the European Union by introducing, among others, the EU directives, the FADN (Farm Accountancy Data Network) agricultural data network, and the System of Agricultural Accounts as well. Despite the efforts towards rapprochement between accountancy systems and the harmonization of information systems, a judgement of enterprise performance and the practice of income calculation and profitability analysis show great differences in many aspects between the member countries. Considering that financing and profitability problems of enterprises are very important questions in the economy, I regard a comparison of income calculation methods of agricultural enterprises used in some EU countries essential. Regarding the above mentioned situation, the general aim of the paper is to introduce and compare analysing methods used in some EU countries, such as Great-Britain, the Netherlands and Hungary. In the course of comparing income calculation practices and methods in the European Union, first I have briefly examined the reporting system of these countries, and next the formats of profit and loss accounts follow together with the patterns of profit and loss calculation and income categories used in the FADN system for the analysis of agricultural activities in the different countries. After all, in the purpose of getting extra information I have taken into consideration the opportunity cost as well. After reviewing the elements, methods and systems about income calculations, I try to find answers to the following questions:

- Are there differences between practices of EU member states despite a seemingly unified European regulation system?
- If there are differences, will the shown incomes be of different volume?

This paper is mainly a theoretical issue. The next step in the process of comparative analysis will be a following research which will take the international accounting standards into conideration.

Keywords: methodology, income, FADN, profit and loss statement

JEL classification: M41

1. Generally introduction

Besides conventionally accepted definitions and indices, international practices of judgement of companies/enterprises (e.g. credit analysis), national and international economic policy and the support system of the EU create new categories from time to time, which can influence the judgement of company activities in different sectors considerably. After recognizing these issues it is appropriate to review those income calculation methods, which have high importance in evaluating the results of economic and especially agricultural activities. Regarding the above mentioned situation, the general aim of the paper is to introduce and compare analysing methods used in some EU countries, such as Great-Britain, the Netherlands and Hungary.

In the course of comparing income calculation practices and methods in the European Union, first I have briefly examined the reporting system of these countries, and next the formats of profit and loss accounts follow together with the patterns of profit and loss calculation and income categories used in the FADN system for the analysis of agricultural activities in the different countries. After all, in the purpose of getting extra information I have taken into consideration the opportunity cost as well. After reviewing the elements, methods and systems about income calculations, I try to find answers to the following questions:

- Are there differences between practices of EU member states despite a seemingly unified European regulation system?
- If there are differences, will the shown incomes be of different volume?

During FADN profit and loss calculations I intended to give insight exclusively to national specialties, and I took the income categories of the model enterprise derived from EU, Hungarian and Dutch FADN profit and loss statements under inspection. In consideration that the income categories of LEI have meaning only in the case of family businesses, I made the comparison of FADN profit categories based on the data of the private model enterprise.

2. Comparative analysis of income calculation methods used in certain member states of the European Union

During the comparison of income calculation methods used in the European Union I favoured great attention to differences of analysing methods – due to diverse agricultural conditions and other factors - and to the adaptation to EU principles aiming integration. I examined the reporting system of the Union (in Great–Britain, the Netherlands and Hungary), accountancy rules in connection with income calculation, formal and content requirements of accounting statements and profit calculating patterns of FADN systems used for analysing and presenting agricultural activities of the different countries. In some of the countries a new income calculation method has been developed, which is based on basic reports, but provide extra information and use opportunity cost.

From the comparative analysis I stated that despite of the seemingly single European regulation, are there differences between income calculation practices of EU member states, and due to these, the presented incomes will be of different volume. In general I would say that due to policies aiming unification of the Union, and to international accounting standards there are no great differences between profit and

loss statements – apart from differing taxation methods in some country - and the harmonization have been implemented on the field of accountancy.

On the contrary, profit calculations used by farm accountancy data networks in the examined countries show great differences – due to differing cultural, society and legal circumstances – and use various income categories too. The Union consigns the right to the member states to choose the format of the form they would like to use to meet the requirements of supply of data, but expects transformability of those data to usable form. This requirement is extremely important for the sake of decision making in the Union, because comparison of the economy of the member states is only possible in the same system with uniform income categories. Analysis clearly proved that the different income categories of FADN profit and loss statements in the different states result in different incomes. The Hungarian FADN profit and loss statements used in accounting, while more income categories are under testing covering total income in the Netherlands. Thus it is essential to determine the aim of income calculation and the type of income level we would like to present, in every case during examinations in connection with income.

Profit and loss statements are primarily used to communicate data of the enterprise towards the members of the market and serve as a basis for annual tax calculation. FADN profit and loss statements present exclusively profit generated in agricultural businesses, although their main aim is not to serve as a basis for tax calculation, these do not show total income achieved in reality. Considering these facts other income categories are used in The Netherlands than those expected by the EU, which regard the incomes of non agricultural activities and the value of own labour, capital, land as an opportunity cost in order to show the real income. In Great Britain, profit is also modified by the opportunity cost so that the real income of the business examined from various viewpoints could be shown at different levels.

Most income calculation methods (accountancy and FADN) used in performance judgement of enterprises are present in some sort in all EU member states and in Hungary as well. But in the Hungarian practice it is not known or not generally accepted the internationally widely used income calculation method concerning opportunity cost, in which certain not paid costs (value of the work made by the farmer, cost of own machines and land leasing, interest of own equity) are taken into the calculation in order to determine the unit – price of products and the income of the business more accurately. Regarding the fact that the accountancy and FADN regulations of the European Union do not allow these costs to be settled as expenditures, the income calculation methods using opportunity cost are primarily used for internal calculations and for better comparison of results.

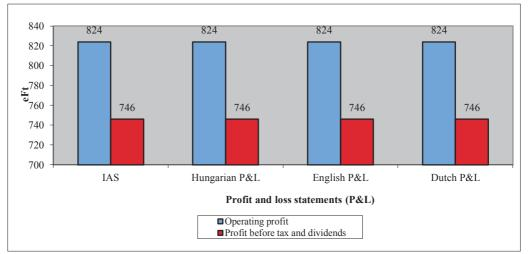
In order to reason the conclusions made from the comparison of the income calculation methods used in the EU member states, I also made the comparative analysis of the different methods based on model calculation using actual data. I've created two model entreprises which data were based on the average values of the examined companies (joint and private enterprises) from the Hungarian FADN (MSZIH)'s database. As a result of the model calculation variation of income - analysed with various methods –, introduction and examination of deviations caused by diverse methodologies were brought into focus.

Presenting and comparison of the income of the model enterprise calculated by diverse income calculation methods was implemented by grouping the methods into

three categories (accountancy profit and loss statements, FADN profit and loss statements, income calculation scheme concerning opportunity cost) in favour of better perspicuity.

By means of model calculation, findings resulted from comparative analysis have been proved by empirical data too:

Profit and loss statements prescribed by accountancy acts, international accounting standards (IAS, Hungarian, English, Dutch): there are no significant differences between profit and loss statements – which serve as a basis for taxation
of certain member states of the Union. The Figures 1. and 2. clearly show that operating profit and the profit before tax and dividend have the same value in all accountancy profit and loss statements in the case of the examined business forms.



1. Figure: Variations in profit in the examined countries in the case of private businesses

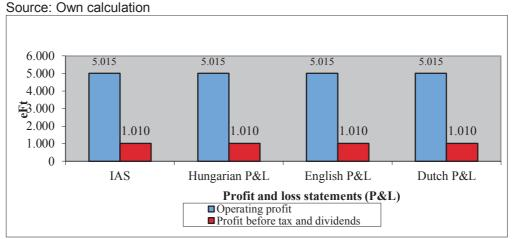


Figure 2.: Variations in profit in the examined countries in the case of joint businesses Source: Own calculation

• FADN profit and loss statements (MSZIH, FADN, LEI): FADN profit and loss statements of the examined EU member states contain various income categories, thus reported incomes also show difference. The Figure 3. represents well that the different income categories – differing in name, content and value – do not cover each other, thus to compare them, we have to be very careful. LEI, the Dutch FADN system calculates with incomes originated from non-agricultural activities and own labour, own equity and cost that have not been paid for land (opportunity cost) as well.

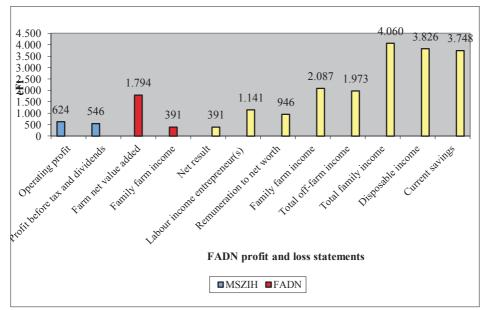


Figure 3.: Variations in profit in EU FADN in the case of private businesses Source: Own calculations

Income calculation scheme using opportunity cost: Usage of income calculation methods concerning opportunity cost, especially concentrating on agricultural activities, which differ from FADN systems and accountancy were developed primary for profit calculation in private and family businesses. Different income levels calculated by this scheme differ from income presented by accountancy and FADN methods. As for the technique of cost settlement, the English method is close to the income concept formed by LEI, since both use opportunity cost. The basic difference between the two systems is that the English income calculation aims to present the income of the enterprises, while the LEI wants to express all the income reached by the family (from agricultural and non agricultural activities, employment etc.)

 Income categories in accountancy and FADN profit and loss statements: Differences between the methodology of accountancy and FADN profit and loss statements cause deviations in presented incomes. The main characteristic of the FADN profit and loss calculation is that Net sales include consumption of the family as well, and the value of activated own performance consist changes in self produced stocks, and as the value of own produced assets only the activated value of livestock is presented. This can be reasoned with the fact that the FADN calculates only once with accounts connected to agricultural production. Profit expressed by the Hungarian FADN and the Hungarian accountancy profit and loss statements are closer to each other than income calculations of the FADN and the widely used IAS, regarding that the Hungarian FADN system (MSZIH) determines its own report based on accountancy. There are greater deviation between the profit calculation of IAS and FADN because FADN is not based on accountancy but determines and calculate new income categories.

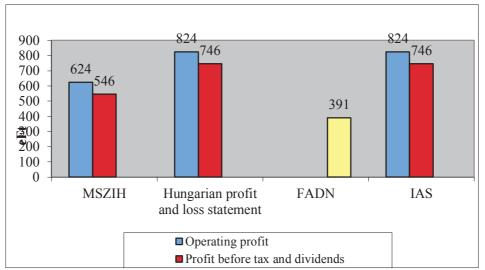


Figure 4.: Income categories in accountancy and FADN profit and loss statements in the case of private businesses Source: Own calculations

3. Conclusion

During the comparative analysis of income calculation methods of the European Union and some of its member states (Great–Britain, The Netherlands, Hungary) showed that despite the seemingly single European regulation, there are still differences between income calculation practices of certain countries, and these deviations result in different incomes.

As a result of the comparative analysis, it became obvious, that due to policies aiming unification of the Union, and to international accounting standards there are no great differences between profit and loss statements, while there are significant differences between FADN profit calculations in certain countries. These methods use various income categories (although, income categories required by the Union can be converted from these), whose use results in incomes presented on different levels. Some countries (Great–Britain, The Netherlands) use income categories differing from those required by the Union, and these in order to show the real income reached by an enterprise, calculate with a kind of opportunity cost (own labour, equity and land), and with incomes from non-agricultural activities as well.

In order to reason the conclusions made from the comparison of the income calculation methods used in the EU member states, I also made the comparative analysis of the different methods based on model calculation and actual data. By way of examination, effect of different methodology on income has been proved. Accountancy, FADN and incomes containing opportunity cost calculated by this scheme differ significantly from each other.

References

Bács Z.– Nagy A. – Orbán I. (2004): Questions about profitability analysis of the Hungarian family farm businesses. Agrarian prospects XIII. Sustainable development of an agrarian sector – challenges and risks. Prague: 893-897.

Fridson, M. S. (1995): Financial Statement Analysis: a practitioner's guide, Wiley Frontiers in finance, University Edition, USA: 68p-101p., 175p-214p.

Hofstrand, D. (2006): Understanding profitability. Ag Decision Maker. File C3-24. Iowa State University.

Orbán I. (2006): Study of income calculation methodology of agricultural enterprises in some member states of the European Union. PhD Thesis. Debrecen.

Orbán I. (2002): Financial reporting and the practice of profit-calculation in the United Kingdom (with special regard to the agricultural enterprises). Agricultural and Food Sciences Processes and Technologies International Conference. Sibiu: 245-253.